### Representative Doug LaMalfa Congressional District 1 California

In the most recent federal budget, \$130 billion was provided to support students via federal student aid programs. Below is a summary of grant aid, work study, and federal loans that helped students and parents pay for college in your district and statewide. Federal student aid is a top priority for NAICU.

District

2021-22 Federal Pell Grants	Awards	Amount	Awards Amount
Pell Grants	17,054	\$68,926,733	831,091 \$3,484,755,436
2020-21 Campus-Based Program	<i>S</i>		
Supplemental Educational Opportunity Grant	3,865	\$2,066,291	281,809 \$108,453,826
Federal Work Study	724	\$2,285,377	28,176 \$132,031,352
2021-22 Federal Student Loans	Loans	Volume	Loans Volume
Subsidized	5,387	\$21,776,908	320,485 \$1,255,883,415
Unsubsidized	4,575	\$15,976,145	287,093 \$1,209,540,796
PLUS	359	\$4,937,556	46,319 \$926,366,204
Grad PLUS	32	\$291,264	58,544 \$1,796,890,925
Grad Unsubsidized	434	\$6,119,992	128,584 \$2,494,660,406

Sources: Data were obtained from the Office of Federal Student Aid, U.S. Department of Education. Data are current as of December 2022.
Note: For institutions with branch campuses, information may be included with the main campus, central office, or under the name of the individual campus.
Analysis Office of Research and Policy Analysis, NAICU

© NAICU January 2023

National Association of Independent Colleges and Universities 1025 Connecticut Ave., N.W., Suite 700, Washington DC 20036-5405 Tel: (202)785-8866 | www.naicu.edu

### California



### Representative Jared Huffman Congressional District 2 California

In the most recent federal budget, \$130 billion was provided to support students via federal student aid programs. Below is a summary of grant aid, work study, and federal loans that helped students and parents pay for college in your district and statewide. Federal student aid is a top priority for NAICU.

District

2021-22 Federal Pell Grants	Awards	Amount	Awards Amount
Pell Grants	6,709	\$27,024,929	831,091 \$3,484,755,436
2020-21 Campus-Based Program	S		
Supplemental Educational Opportunity Grant	2,914	\$1,049,118	281,809 \$108,453,826
Federal Work Study	415	\$1,430,505	28,176 \$132,031,352
2021-22 Federal Student Loans	Loans	Volume	Loans Volume
Subsidized	2,831	\$11,898,483	320,485 \$1,255,883,415
Unsubsidized	2,517	\$9,951,625	287,093 \$1,209,540,796
PLUS	339	\$6,921,596	46,319 \$926,366,204
Grad PLUS	225	\$6,353,053	58,544 \$1,796,890,925
Grad Unsubsidized	658	\$11,358,766	128,584 \$2,494,660,406

Sources: Data were obtained from the Office of Federal Student Aid, U.S. Department of Education. Data are current as of December 2022.
Note: For institutions with branch campuses, information may be included with the main campus, central office, or under the name of the individual campus.

Analysis Office of Research and Policy Analysis, NAICU

© NAICU January 2023

National Association of Independent Colleges and Universities 1025 Connecticut Ave., N.W., Suite 700, Washington DC 20036-5405 Tel: (202)785-8866 | www.naicu.edu

### California

January 2023



VAICU

### Representative Kevin Kiley Congressional District 3 California

In the most recent federal budget, \$130 billion was provided to support students via federal student aid programs. Below is a summary of grant aid, work study, and federal loans that helped students and parents pay for college in your district and statewide. Federal student aid is a top priority for NAICU.

District

2021-22 Federal Pell Grants	Awards	Amount	Awards Amount	;
Pell Grants	7,089	\$25,035,003	831,091 \$3,484,755,436	
2020-21 Campus-Based Program	IS			
Supplemental Educational Opportunity Grant	3,099	\$902,930	281,809 \$108,453,826	)
Federal Work Study	193	\$816,065	28,176 \$132,031,352	,
2021-22 Federal Student Loans	Loans	Volume	Loans Volume	e
Subsidized	1,376	\$4,813,965	320,485 \$1,255,883,415	
Unsubsidized	1,330	\$5,109,058	287,093 \$1,209,540,796	
PLUS	139	\$2,203,202	46,319 \$926,366,204	•
Grad PLUS	11	\$80,569	58,544 \$1,796,890,925	
Grad Unsubsidized	200	\$3,057,330	128,584 \$2,494,660,406	

Sources: Data were obtained from the Office of Federal Student Aid, U.S. Department of Education. Data are current as of December 2022.

Note: For institutions with branch campuses, information may be included with the main campus, central office, or under the name of the individual campus.

Analysis Office of Research and Policy Analysis, NAICU

© NAICU January 2023

National Association of Independent Colleges and Universities 1025 Connecticut Ave., N.W., Suite 700, Washington DC 20036-5405 Tel: (202)785-8866 | www.naicu.edu

California



### Representative Mike Thompson Congressional District 4 California

In the most recent federal budget, \$130 billion was provided to support students via federal student aid programs. Below is a summary of grant aid, work study, and federal loans that helped students and parents pay for college in your district and statewide. Federal student aid is a top priority for NAICU.

District

<b>2021-22 Federal Pell Grants</b> Pell Grants	<b>Awards</b> 18,766	<b>Amount</b> \$86,464,447	<b>Awards</b> 831,091 \$3,484	<b>Amount</b> ,755,436
2020-21 Campus-Based Program	S			
Supplemental Educational Opportunity Grant	3,790	\$3,133,944	281,809 \$108	3,453,826
Federal Work Study	1,300	\$3,897,322	28,176 \$132	2,031,352
2021-22 Federal Student Loans	Loans	Volume	Loans	Volume
Subsidized	8,417	\$34,632,429	320,485 \$1,255	,883,415
Unsubsidized	6,101	\$22,859,712	287,093 \$1,209	,540,796
PLUS	2,345	\$44,482,066	46,319 \$926	5,366,204
Grad PLUS	1,098	\$26,469,978	58,544 \$1,796	5,890,925
Grad Unsubsidized	2,159	\$44,516,229	128,584 \$2,494	,660,406

Sources: Data were obtained from the Office of Federal Student Aid, U.S. Department of Education. Data are current as of December 2022.
Note: For institutions with branch campuses, information may be included with the main campus, central office, or under the name of the individual campus.
Analysis Office of Research and Policy Analysis, NAICU

© NAICU January 2023

National Association of Independent Colleges and Universities 1025 Connecticut Ave., N.W., Suite 700, Washington DC 20036-5405 Tel: (202)785-8866 | www.naicu.edu

## California

January 2023



\_\_\_\_\_

### Representative Tom McClintock Congressional District 5 California

In the most recent federal budget, \$130 billion was provided to support students via federal student aid programs. Below is a summary of grant aid, work study, and federal loans that helped students and parents pay for college in your district and statewide. Federal student aid is a top priority for NAICU.

District

2021-22 Federal Pell Grants	Awards	Amount	Awards	Amount
Pell Grants	15,144	\$60,116,657	831,091 \$3,4	484,755,436
2020-21 Campus-Based Program	s			
Supplemental Educational Opportunity Grant	3,855	\$1,836,062	281,809 \$2	108,453,826
Federal Work Study	217	\$1,594,547	28,176 \$	132,031,352
	Ŧ	<b>T</b> 7 <b>I</b>	<b>.</b>	<b>X</b> 7 <b>1</b>
2021-22 Federal Student Loans	Loans	Volume	Loans	Volume
Subsidized	3,145	\$12,005,746	320,485 \$1,2	255,883,415
Unsubsidized	2,356	\$9,630,755	287,093 \$1,2	209,540,796
PLUS	150	\$1,564,334	46,319 \$9	926,366,204
Grad PLUS	11	\$85,974	58,544 \$1,7	796,890,925
Grad Unsubsidized	424	\$6,207,970	128,584 \$2,4	494,660,406
			1	

Sources: Data were obtained from the Office of Federal Student Aid, U.S. Department of Education. Data are current as of December 2022.

Note: For institutions with branch campuses, information may be included with the main campus, central office, or under the name of the individual campus.

Analysis Office of Research and Policy Analysis, NAICU

© NAICU January 2023

National Association of Independent Colleges and Universities 1025 Connecticut Ave., N.W., Suite 700, Washington DC 20036-5405 Tel: (202)785-8866 | www.naicu.edu

### January 2023

California



### Representative Ami Bera Congressional District 6 California

In the most recent federal budget, \$130 billion was provided to support students via federal student aid programs. Below is a summary of grant aid, work study, and federal loans that helped students and parents pay for college in your district and statewide. Federal student aid is a top priority for NAICU.

District

	A	A 4	Awards Amount
2021-22 Federal Pell Grants	Awards	Amount	Awards Amount
Pell Grants	13,188	\$46,379,257	831,091 \$3,484,755,436
2020-21 Campus-Based Program	ıs		
Supplemental Educational Opportunity Grant	5,926	\$1,527,919	281,809 \$108,453,826
Federal Work Study	49	\$800,543	28,176 \$132,031,352
2021-22 Federal Student Loans	Loans	Volume	Loans Volume
Subsidized	6,283	\$20,705,032	320,485 \$1,255,883,415
Unsubsidized	6,140	\$24,760,465	287,093 \$1,209,540,796
PLUS	395	\$3,003,512	46,319 \$926,366,204
Grad PLUS			58,544 \$1,796,890,925
Grad Unsubsidized	18	\$213,597	128,584 \$2,494,660,406

Sources: Data were obtained from the Office of Federal Student Aid, U.S. Department of Education. Data are current as of December 2022.
Note: For institutions with branch campuses, information may be included with the main campus, central office, or under the name of the individual campus.
Analysis Office of Research and Policy Analysis, NAICU

© NAICU January 2023

National Association of Independent Colleges and Universities 1025 Connecticut Ave., N.W., Suite 700, Washington DC 20036-5405 Tel: (202)785-8866 | www.naicu.edu

### California



### Representative Doris Matsui Congressional District 7 California

In the most recent federal budget, \$130 billion was provided to support students via federal student aid programs. Below is a summary of grant aid, work study, and federal loans that helped students and parents pay for college in your district and statewide. Federal student aid is a top priority for NAICU.

District

<i>2021-22 Federal Pell Grants</i> Pell Grants	<b>Awards</b> 27,089	<b>Amount</b> \$108,582,954	Awards         Amount           831,091 \$3,484,755,436	
2020-21 Campus-Based Program	S			
Supplemental Educational Opportunity Grant	9,370	\$2,714,086	281,809 \$108,453,826	5
Federal Work Study	496	\$2,700,607	28,176 \$132,031,352	2
2021-22 Federal Student Loans	Loans	Volume	Loans Volum	e
Subsidized	8,324	\$34,548,200	320,485 \$1,255,883,415	;
Unsubsidized	6,530	\$28,983,665	287,093 \$1,209,540,796	5
PLUS	910	\$12,594,408	46,319 \$926,366,204	ł
Grad PLUS	59	\$792,741	58,544 \$1,796,890,925	;
Grad Unsubsidized	918	\$14,317,432	128,584 \$2,494,660,406	5

Sources: Data were obtained from the Office of Federal Student Aid, U.S. Department of Education. Data are current as of December 2022.
Note: For institutions with branch campuses, information may be included with the main campus, central office, or under the name of the individual campus.

Analysis Office of Research and Policy Analysis, NAICU

© NAICU January 2023

National Association of Independent Colleges and Universities 1025 Connecticut Ave., N.W., Suite 700, Washington DC 20036-5405 Tel: (202)785-8866 | www.naicu.edu

### California

NAICU

### Representative John Garamendi Congressional District 8 California

In the most recent federal budget, \$130 billion was provided to support students via federal student aid programs. Below is a summary of grant aid, work study, and federal loans that helped students and parents pay for college in your district and statewide. Federal student aid is a top priority for NAICU.

District

2021-22 Federal Pell Grants	Awards	Amount	Awards Amount
Pell Grants	6,383	\$21,966,450	831,091 \$3,484,755,436
2020-21 Campus-Based Program	S		
Supplemental Educational Opportunity Grant	2,290	\$691,174	281,809 \$108,453,826
Federal Work Study	445	\$1,799,474	28,176 \$132,031,352
2021-22 Federal Student Loans	Loans	Volume	Loans Volume
Subsidized	635	\$2,326,175	320,485 \$1,255,883,415
Unsubsidized	668	\$2,843,723	287,093 \$1,209,540,796
PLUS	115	\$1,617,950	46,319 \$926,366,204
Grad PLUS	1,476	\$53,225,750	58,544 \$1,796,890,925
Grad Unsubsidized	1,737	\$55,534,985	128,584 \$2,494,660,406

Data were obtained from the Office of Federal Student Aid, U.S. Department of Sources: Education. Data are current as of December 2022.

Note: For institutions with branch campuses, information may be included with the main campus, central office, or under the name of the individual campus.

Analysis Office of Research and Policy Analysis, NAICU

© NAICU January 2023

National Association of Independent Colleges and Universities 1025 Connecticut Ave., N.W., Suite 700, Washington DC 20036-5405 Tel: (202)785-8866 | www.naicu.edu

California

NAICU

### Representative Josh Harder Congressional District 9 California

In the most recent federal budget, \$130 billion was provided to support students via federal student aid programs. Below is a summary of grant aid, work study, and federal loans that helped students and parents pay for college in your district and statewide. Federal student aid is a top priority for NAICU.

District

2021-22 Federal Pell Grants	Awards	Amount	Awards Amount
Pell Grants	6,651	\$25,942,479	831,091 \$3,484,755,436
2020-21 Campus-Based Program	25		
Supplemental Educational Opportunity Grant	2,109	\$1,401,489	281,809 \$108,453,826
Federal Work Study	337	\$1,793,882	28,176 \$132,031,352
2021-22 Federal Student Loans	Loans	Volume	Loans Volume
Subsidized	1,831	\$7,243,719	320,485 \$1,255,883,415
Unsubsidized	1,720	\$6,036,039	287,093 \$1,209,540,796
PLUS	483	\$11,181,890	46,319 \$926,366,204
Grad PLUS	1,494	\$76,615,181	58,544 \$1,796,890,925
Grad Unsubsidized	1,933	\$52,372,082	128,584 \$2,494,660,406

Sources: Data were obtained from the Office of Federal Student Aid, U.S. Department of Education. Data are current as of December 2022.
Note: For institutions with branch campuses, information may be included with the main

campus, central office, or under the name of the individual campus.

Analysis Office of Research and Policy Analysis, NAICU

© NAICU January 2023

National Association of Independent Colleges and Universities 1025 Connecticut Ave., N.W., Suite 700, Washington DC 20036-5405 Tel: (202)785-8866 | www.naicu.edu



California

NAICU

### Representative Mark DeSaulnier Congressional District 10 California

In the most recent federal budget, \$130 billion was provided to support students via federal student aid programs. Below is a summary of grant aid, work study, and federal loans that helped students and parents pay for college in your district and statewide. Federal student aid is a top priority for NAICU.

District

2021-22 Federal Pell Grants	Awards	Amount	Awards Amount
Pell Grants	4,554	\$17,003,601	831,091 \$3,484,755,436
2020-21 Campus-Based Program	es.		
Supplemental Educational Opportunity Grant	2,006	\$732,450	281,809 \$108,453,826
Federal Work Study	162	\$1,017,355	28,176 \$132,031,352
2021-22 Federal Student Loans	Loans	Volume	Loans Volume
Subsidized	1,509	\$5,752,631	320,485 \$1,255,883,415
Unsubsidized	1,657	\$6,041,654	287,093 \$1,209,540,796
PLUS	340	\$9,249,173	46,319 \$926,366,204
Grad PLUS	131	\$2,278,602	58,544 \$1,796,890,925
Grad Unsubsidized	368	\$6,574,610	128,584 \$2,494,660,406

Sources: Data were obtained from the Office of Federal Student Aid, U.S. Department of Education. Data are current as of December 2022.
Note: For institutions with branch campuses, information may be included with the main

Note: For institutions with branch campuses, information may be included with the main campus, central office, or under the name of the individual campus.

Analysis Office of Research and Policy Analysis, NAICU

© NAICU January 2023

National Association of Independent Colleges and Universities 1025 Connecticut Ave., N.W., Suite 700, Washington DC 20036-5405 Tel: (202)785-8866 | www.naicu.edu

California



### Representative Nancy Pelosi Congressional District 11 California

In the most recent federal budget, \$130 billion was provided to support students via federal student aid programs. Below is a summary of grant aid, work study, and federal loans that helped students and parents pay for college in your district and statewide. Federal student aid is a top priority for NAICU.

District

2021-22 Federal Pell Grants	Awards	Amount	Awards	Amount
Pell Grants	20,221	\$88,453,617	831,091 \$3,4	84,755,436
2020-21 Campus-Based Program	ns			
Supplemental Educational Opportunity Grant	6,240	\$3,985,081	281,809 \$1	08,453,826
Federal Work Study	1,340	\$6,394,408	28,176 \$1	32,031,352
2021-22 Federal Student Loans	Loans	Volume	Loans	Volume
2021-22 Federal Student Loans Subsidized	<b>Loans</b> 12,403	<b>Volume</b> \$49,938,670	<b>Loans</b> 320,485 \$1,2	
				55,883,415
Subsidized	12,403	\$49,938,670	320,485 \$1,2 287,093 \$1,2	55,883,415
Subsidized Unsubsidized	12,403 11,568	\$49,938,670 \$46,036,002	320,485 \$1,2 287,093 \$1,2	55,883,415 09,540,796 26,366,204
Subsidized Unsubsidized PLUS	12,403 11,568 2,900	\$49,938,670 \$46,036,002 \$62,416,220	320,485 \$1,2 287,093 \$1,2 46,319 \$9	55,883,415 09,540,796 26,366,204 96,890,925

Data were obtained from the Office of Federal Student Aid, U.S. Department of Sources: Education. Data are current as of December 2022.

Note: For institutions with branch campuses, information may be included with the main campus, central office, or under the name of the individual campus.

Analysis Office of Research and Policy Analysis, NAICU

© NAICU January 2023

National Association of Independent Colleges and Universities 1025 Connecticut Ave., N.W., Suite 700, Washington DC 20036-5405 Tel: (202)785-8866 | www.naicu.edu

January 2023

California



### Representative Barbara Lee Congressional District 12 California

In the most recent federal budget, \$130 billion was provided to support students via federal student aid programs. Below is a summary of grant aid, work study, and federal loans that helped students and parents pay for college in your district and statewide. Federal student aid is a top priority for NAICU.

District

2021-22 Federal Pell Grants	Awards	Amount	Awards	Amount
Pell Grants	15,326	\$72,018,628	831,091 \$3,4	484,755,436
2020-21 Campus-Based Program	IS			
Supplemental Educational Opportunity Grant	9,179	\$3,535,381	281,809 \$	108,453,826
Federal Work Study	1,862	\$5,525,508	28,176 \$	132,031,352
2021-22 Federal Student Loans	Loans	Volume	Loans	Volume
Subsidized	6,951	\$27,543,966	320,485 \$1,2	255,883,415
Unsubsidized	6,036	\$25,644,693	287,093 \$1,2	209,540,796
PLUS	1,365	\$35,975,030	46,319 \$	926,366,204
Grad PLUS	2,679	\$93,534,832	58,544 \$1,	796,890,925
Grad Unsubsidized	4,227	\$91,903,568	128,584 \$2,4	494,660,406

Data were obtained from the Office of Federal Student Aid, U.S. Department of Sources: Education. Data are current as of December 2022. Note: For institutions with branch campuses, information may be included with the main

campus, central office, or under the name of the individual campus.

Analysis Office of Research and Policy Analysis, NAICU

© NAICU January 2023

National Association of Independent Colleges and Universities 1025 Connecticut Ave., N.W., Suite 700, Washington DC 20036-5405 Tel: (202)785-8866 | www.naicu.edu

California



### Representative John Duarte Congressional District 13 California

In the most recent federal budget, \$130 billion was provided to support students via federal student aid programs. Below is a summary of grant aid, work study, and federal loans that helped students and parents pay for college in your district and statewide. Federal student aid is a top priority for NAICU.

District

2021-22 Federal Pell Grants	Awards	Amount	Awards Amount
Pell Grants	10,052	\$46,615,671	831,091 \$3,484,755,436
2020-21 Campus-Based Program	s		
Supplemental Educational Opportunity Grant	2,107	\$1,072,839	281,809 \$108,453,826
Federal Work Study	299	\$1,056,690	28,176 \$132,031,352
2021-22 Federal Student Loans	Loans	Volume	Loans Volume
Subsidized	2,623	\$10,226,954	320,485 \$1,255,883,415
Unsubsidized	1,658	\$4,746,726	287,093 \$1,209,540,796
PLUS	446	\$6,517,342	46,319 \$926,366,204
Grad PLUS	6	\$131,380	58,544 \$1,796,890,925
Grad Unsubsidized	55	\$809,061	128,584 \$2,494,660,406

Sources: Data were obtained from the Office of Federal Student Aid, U.S. Department of Education. Data are current as of December 2022.
Note: For institutions with branch campuses, information may be included with the main campus, central office, or under the name of the individual campus.

Analysis Office of Research and Policy Analysis, NAICU

© NAICU January 2023

National Association of Independent Colleges and Universities 1025 Connecticut Ave., N.W., Suite 700, Washington DC 20036-5405 Tel: (202)785-8866 | www.naicu.edu



California

### Representative Eric Swalwell Congressional District 14 California

In the most recent federal budget, \$130 billion was provided to support students via federal student aid programs. Below is a summary of grant aid, work study, and federal loans that helped students and parents pay for college in your district and statewide. Federal student aid is a top priority for NAICU.

District

2021-22 Federal Pell Grants	Awards	Amount	Awards Amount
Pell Grants	9,938	\$40,532,171	831,091 \$3,484,755,436
2020-21 Campus-Based Program	us		
Supplemental Educational Opportunity Grant	1,806	\$1,051,385	281,809 \$108,453,826
Federal Work Study	382	\$1,255,122	28,176 \$132,031,352
2021-22 Federal Student Loans	Loans	Volume	Loans Volume
Subsidized	3,741	\$15,869,601	320,485 \$1,255,883,415
Unsubsidized	3,090	\$14,680,353	287,093 \$1,209,540,796
PLUS	123	\$1,539,662	46,319 \$926,366,204
Grad PLUS	349	\$7,131,976	58,544 \$1,796,890,925
Grad Unsubsidized	1,188	\$29,400,030	128,584 \$2,494,660,406

Sources: Data were obtained from the Office of Federal Student Aid, U.S. Department of Education. Data are current as of December 2022.
Note: For institutions with branch campuses, information may be included with the main campus, central office, or under the name of the individual campus.

Analysis Office of Research and Policy Analysis, NAICU

© NAICU January 2023

National Association of Independent Colleges and Universities 1025 Connecticut Ave., N.W., Suite 700, Washington DC 20036-5405 Tel: (202)785-8866 | www.naicu.edu

California



### Representative Kevin Mullin Congressional District 15 California

In the most recent federal budget, \$130 billion was provided to support students via federal student aid programs. Below is a summary of grant aid, work study, and federal loans that helped students and parents pay for college in your district and statewide. Federal student aid is a top priority for NAICU.

District

2021-22 Federal Pell Grants	Awards	Amount	Awards Amount
Pell Grants	3,840	\$16,411,401	831,091 \$3,484,755,436
2020-21 Campus-Based Program	ıs		
Supplemental Educational Opportunity Grant	1,596	\$560,927	281,809 \$108,453,826
Federal Work Study	51	\$392,298	28,176 \$132,031,352
2021-22 Federal Student Loans	Loans	Volume	Loans Volume
Subsidized	2,208	\$9,232,099	320,485 \$1,255,883,415
Unsubsidized	2,274	\$12,955,175	287,093 \$1,209,540,796
PLUS	112	\$1,468,875	46,319 \$926,366,204
Grad PLUS	9	\$41,564	58,544 \$1,796,890,925
Grad Unsubsidized	170	\$2,730,451	128,584 \$2,494,660,406

Sources: Data were obtained from the Office of Federal Student Aid, U.S. Department of Education. Data are current as of December 2022.
Note: For institutions with branch campuses, information may be included with the main

Note: For institutions with branch campuses, information may be included with the main campus, central office, or under the name of the individual campus.

Analysis Office of Research and Policy Analysis, NAICU

© NAICU January 2023

National Association of Independent Colleges and Universities 1025 Connecticut Ave., N.W., Suite 700, Washington DC 20036-5405 Tel: (202)785-8866 | www.naicu.edu

ΤΛΙ	CI	Т
$\mathbf{A}$		$\cup$

January 2023

California

### Representative Anna G. Eshoo Congressional District 16 California

In the most recent federal budget, \$130 billion was provided to support students via federal student aid programs. Below is a summary of grant aid, work study, and federal loans that helped students and parents pay for college in your district and statewide. Federal student aid is a top priority for NAICU.

District

			0000000	
2021-22 Federal Pell Grants	Awards	Amount	Awards	Amount
Pell Grants	6,343	\$25,137,436	831,091 \$3,48	84,755,436
2020-21 Campus-Based Program	ns			
Supplemental Educational Opportunity Grant	2,882	\$1,741,741	281,809 \$10	08,453,826
Federal Work Study	466	\$2,979,587	28,176 \$13	32,031,352
2021-22 Federal Student Loans	Loans	Volume	Loans	Volume
Subsidized	1,043	\$3,677,659	320,485 \$1,2	55,883,415
Unsubsidized	1,215	\$4,994,903	287,093 \$1,20	09,540,796
PLUS	239	\$6,792,269	46,319 \$92	26,366,204
Grad PLUS	1,050	\$42,926,466	58,544 \$1,79	96,890,925
Grad Unsubsidized	1,641	\$35,595,967	128,584 \$2,49	94,660,406

Sources: Data were obtained from the Office of Federal Student Aid, U.S. Department of Education. Data are current as of December 2022.
Note: For institutions with branch campuses, information may be included with the main campus, central office, or under the name of the individual campus.

Analysis Office of Research and Policy Analysis, NAICU

© NAICU January 2023

National Association of Independent Colleges and Universities 1025 Connecticut Ave., N.W., Suite 700, Washington DC 20036-5405 Tel: (202)785-8866 | www.naicu.edu



California



### Representative Ro Khanna Congressional District 17 California

In the most recent federal budget, \$130 billion was provided to support students via federal student aid programs. Below is a summary of grant aid, work study, and federal loans that helped students and parents pay for college in your district and statewide. Federal student aid is a top priority for NAICU.

District

2021-22 Federal Pell Grants	Awards	Amount	Awards Amount
Pell Grants	10,669	\$41,986,300	831,091 \$3,484,755,436
2020-21 Campus-Based Program	25		
Supplemental Educational Opportunity Grant	2,896	\$1,281,465	281,809 \$108,453,826
Federal Work Study	131	\$1,703,384	28,176 \$132,031,352
2021-22 Federal Student Loans	Loans	Volume	Loans Volume
Subsidized	6,216	\$23,399,628	320,485 \$1,255,883,415
Unsubsidized	6,521	\$29,431,952	287,093 \$1,209,540,796
PLUS	722	\$16,439,871	46,319 \$926,366,204
Grad PLUS	600	\$22,282,626	58,544 \$1,796,890,925
Grad Unsubsidized	963	\$17,896,884	128,584 \$2,494,660,406

Data were obtained from the Office of Federal Student Aid, U.S. Department of Sources: Education. Data are current as of December 2022. Note: For institutions with branch campuses, information may be included with the main

campus, central office, or under the name of the individual campus.

Analysis Office of Research and Policy Analysis, NAICU

© NAICU January 2023

National Association of Independent Colleges and Universities 1025 Connecticut Ave., N.W., Suite 700, Washington DC 20036-5405 Tel: (202)785-8866 | www.naicu.edu



California

NAICU

### Representative Zoe Lofgren Congressional District 18 California

In the most recent federal budget, \$130 billion was provided to support students via federal student aid programs. Below is a summary of grant aid, work study, and federal loans that helped students and parents pay for college in your district and statewide. Federal student aid is a top priority for NAICU.

District

2021-22 Federal Pell Grants	Awards	Amount	Awards Amount	
Pell Grants	16,014	\$69,532,038	831,091 \$3,484,755,436	
2020-21 Campus-Based Program	ms			
Supplemental Educational Opportunity Grant	3,755	\$1,564,852	281,809 \$108,453,826	
Federal Work Study	248	\$1,830,957	28,176 \$132,031,352	
2021-22 Federal Student Loans	Loans	Volume	Loans Volume	è
2021-22 Federal Student Loans Subsidized	<b>Loans</b> 6,145	<b>Volume</b> \$24,647,763	<b>Loans Volume</b> 320,485 \$1,255,883,415	
Subsidized	6,145	\$24,647,763	320,485 \$1,255,883,415	
Subsidized Unsubsidized	6,145 4,938	\$24,647,763 \$19,821,808	320,485 \$1,255,883,415 287,093 \$1,209,540,796	
Subsidized Unsubsidized PLUS	6,145 4,938 1,305	\$24,647,763 \$19,821,808 \$18,036,619	320,485 \$1,255,883,415 287,093 \$1,209,540,796 46,319 \$926,366,204	

Sources: Data were obtained from the Office of Federal Student Aid, U.S. Department of Education. Data are current as of December 2022.
Note: For institutions with branch campuses, information may be included with the main campus, central office, or under the name of the individual campus.

Analysis Office of Research and Policy Analysis, NAICU

© NAICU January 2023

National Association of Independent Colleges and Universities 1025 Connecticut Ave., N.W., Suite 700, Washington DC 20036-5405 Tel: (202)785-8866 | www.naicu.edu



California

### Representative Jimmy Panetta Congressional District 19 California

In the most recent federal budget, \$130 billion was provided to support students via federal student aid programs. Below is a summary of grant aid, work study, and federal loans that helped students and parents pay for college in your district and statewide. Federal student aid is a top priority for NAICU.

District

<b>Awards</b> 15,517	<b>Amount</b> \$68,584,161	<b>Awards Amount</b> 831,091 \$3,484,755,436
S		
3,197	\$1,994,231	281,809 \$108,453,826
502	\$1,815,679	28,176 \$132,031,352
Loans	Volume	Loans Volume
6,736	\$27,904,820	320,485 \$1,255,883,415
4,680	\$16,126,715	287,093 \$1,209,540,796
1,314	\$25,692,005	46,319 \$926,366,204
207	\$4,322,441	58,544 \$1,796,890,925
685	\$10,300,305	128,584 \$2,494,660,406
	15,517 <i>s</i> 3,197 502 Loans 6,736 4,680 1,314 207	15,517       \$68,584,161         s       3,197       \$1,994,231         502       \$1,815,679         Loans       Volume         6,736       \$27,904,820         4,680       \$16,126,715         1,314       \$25,692,005         207       \$4,322,441

Sources: Data were obtained from the Office of Federal Student Aid, U.S. Department of Education. Data are current as of December 2022.
Note: For institutions with branch campuses, information may be included with the main campus, central office, or under the name of the individual campus.

Analysis Office of Research and Policy Analysis, NAICU

© NAICU January 2023

National Association of Independent Colleges and Universities 1025 Connecticut Ave., N.W., Suite 700, Washington DC 20036-5405 Tel: (202)785-8866 | www.naicu.edu



California



### Representative Kevin McCarthy Congressional District 20 California

In the most recent federal budget, \$130 billion was provided to support students via federal student aid programs. Below is a summary of grant aid, work study, and federal loans that helped students and parents pay for college in your district and statewide. Federal student aid is a top priority for NAICU.

District

2021-22 Federal Pell Grants	Awards	Amount	Awards Amount	-
Pell Grants	39,806	\$172,583,446	831,091 \$3,484,755,436	)
2020-21 Campus-Based Program	2.5			
Supplemental Educational Opportunity Grant	8,056	\$3,173,382	281,809 \$108,453,826	
Federal Work Study	446	\$3,046,028	28,176 \$132,031,352	,
2021-22 Federal Student Loans	Loans	Volume	Loans Volume	e
Subsidized	15,342	\$56,198,640	320,485 \$1,255,883,415	
Unsubsidized	13,563	\$57,678,316	287,093 \$1,209,540,796	
PLUS	1,397	\$15,544,147	46,319 \$926,366,204	•
Grad PLUS	168	\$3,764,194	58,544 \$1,796,890,925	
Grad Unsubsidized	1,389	\$21,799,507	128,584 \$2,494,660,406	

Sources: Data were obtained from the Office of Federal Student Aid, U.S. Department of Education. Data are current as of December 2022.
Note: For institutions with branch campuses, information may be included with the main

Note: For institutions with branch campuses, information may be included with the main campus, central office, or under the name of the individual campus.

Analysis Office of Research and Policy Analysis, NAICU

© NAICU January 2023

National Association of Independent Colleges and Universities 1025 Connecticut Ave., N.W., Suite 700, Washington DC 20036-5405 Tel: (202)785-8866 | www.naicu.edu

### California

NAICU

### Representative Jim Costa Congressional District 21 California

In the most recent federal budget, \$130 billion was provided to support students via federal student aid programs. Below is a summary of grant aid, work study, and federal loans that helped students and parents pay for college in your district and statewide. Federal student aid is a top priority for NAICU.

District

2021-22 Federal Pell Grants	Awards	Amount	Awards Amount
Pell Grants	16,035	\$59,943,948	831,091 \$3,484,755,436
2020-21 Campus-Based Program	ıs		
Supplemental Educational Opportunity Grant	6,659	\$2,432,295	281,809 \$108,453,826
Federal Work Study	291	\$2,072,798	28,176 \$132,031,352
2021-22 Federal Student Loans	Loans	Volume	Loans Volume
Subsidized	4,105	\$13,634,948	320,485 \$1,255,883,415
Unsubsidized	3,687	\$15,989,200	287,093 \$1,209,540,796
PLUS	248	\$2,135,042	46,319 \$926,366,204
Grad PLUS	40	\$446,157	58,544 \$1,796,890,925
Grad Unsubsidized	421	\$7,690,855	128,584 \$2,494,660,406

Sources: Data were obtained from the Office of Federal Student Aid, U.S. Department of Education. Data are current as of December 2022.
Note: For institutions with branch campuses, information may be included with the main campus, central office, or under the name of the individual campus.

Analysis Office of Research and Policy Analysis, NAICU

© NAICU January 2023

National Association of Independent Colleges and Universities 1025 Connecticut Ave., N.W., Suite 700, Washington DC 20036-5405 Tel: (202)785-8866 | www.naicu.edu

### California

# NAICU

### Representative David G. Valadao Congressional District 22 California

In the most recent federal budget, \$130 billion was provided to support students via federal student aid programs. Below is a summary of grant aid, work study, and federal loans that helped students and parents pay for college in your district and statewide. Federal student aid is a top priority for NAICU.

District

2021-22 Federal Pell Grants	Awards	Amount	Awards	Amount
Pell Grants	9,241	\$33,945,846	831,091 \$3	,484,755,436
2020-21 Campus-Based Program	2.5			
Supplemental Educational Opportunity Grant	7,019	\$966,093	281,809	\$108,453,826
Federal Work Study	95	\$975,669	28,176 5	\$132,031,352
2021-22 Federal Student Loans	Loans	Volume	Loans	Volume
Subsidized	213	\$797,895	320,485 \$1	,255,883,415
Unsubsidized	162	\$632,080	287,093 \$1	,209,540,796
PLUS	4	\$38,989	46,319 5	\$926,366,204
Grad PLUS			58,544 \$1	,796,890,925

Sources: Data were obtained from the Office of Federal Student Aid, U.S. Department of Education. Data are current as of December 2022.
Note: For institutions with branch campuses, information may be included with the main campus, central office, or under the name of the individual campus.
Analysis Office of Research and Policy Analysis, NAICU

© NAICU January 2023

National Association of Independent Colleges and Universities 1025 Connecticut Ave., N.W., Suite 700, Washington DC 20036-5405 Tel: (202)785-8866 | www.naicu.edu

### California

NAICU

### Representative Jay Obernolte Congressional District 23 California

In the most recent federal budget, \$130 billion was provided to support students via federal student aid programs. Below is a summary of grant aid, work study, and federal loans that helped students and parents pay for college in your district and statewide. Federal student aid is a top priority for NAICU.

District

			•
2021-22 Federal Pell Grants	Awards	Amount	Awards Amount
Pell Grants	8,726	\$30,633,682	831,091 \$3,484,755,436
2020-21 Campus-Based Program	ıs		
Supplemental Educational Opportunity Grant	2,853	\$884,250	281,809 \$108,453,826
Federal Work Study	360	\$2,050,849	28,176 \$132,031,352
2021-22 Federal Student Loans	Loans	Volume	Loans Volume
Subsidized	1,086	\$4,281,127	320,485 \$1,255,883,415
Unsubsidized	715	\$3,465,944	287,093 \$1,209,540,796
PLUS	71	\$1,901,804	46,319 \$926,366,204
Grad PLUS	1,228	\$49,088,266	58,544 \$1,796,890,925
Grad Unsubsidized	1,672	\$51,264,525	128,584 \$2,494,660,406

Sources: Data were obtained from the Office of Federal Student Aid, U.S. Department of Education. Data are current as of December 2022.

Note: For institutions with branch campuses, information may be included with the main campus, central office, or under the name of the individual campus.

Analysis Office of Research and Policy Analysis, NAICU

© NAICU January 2023

National Association of Independent Colleges and Universities 1025 Connecticut Ave., N.W., Suite 700, Washington DC 20036-5405 Tel: (202)785-8866 | www.naicu.edu

California



### Representative Salud O. Carbajal Congressional District 24 California

In the most recent federal budget, \$130 billion was provided to support students via federal student aid programs. Below is a summary of grant aid, work study, and federal loans that helped students and parents pay for college in your district and statewide. Federal student aid is a top priority for NAICU.

District

2021-22 Federal Pell Grants	Awards	Amount	Awards Amount
Pell Grants	23,163	\$102,943,351	831,091 \$3,484,755,436
2020-21 Campus-Based Program	2.5		
Supplemental Educational Opportunity Grant	7,773	\$3,720,329	281,809 \$108,453,826
Federal Work Study	1,180	\$3,308,438	28,176 \$132,031,352
2021-22 Federal Student Loans	Loans	Volume	Loans Volume
Subsidized	9,645	\$37,328,698	320,485 \$1,255,883,415
Unsubsidized	9,441	\$37,052,301	287,093 \$1,209,540,796
PLUS	3,233	\$62,067,640	46,319 \$926,366,204
Grad PLUS	922	\$22,722,656	58,544 \$1,796,890,925
Grad Unsubsidized	1,853	\$32,284,166	128,584 \$2,494,660,406

Sources: Data were obtained from the Office of Federal Student Aid, U.S. Department of Education. Data are current as of December 2022.
Note: For institutions with branch campuses, information may be included with the main campus, central office, or under the name of the individual campus.
Analysis Office of Research and Policy Analysis, NAICU

© NAICU January 2023

National Association of Independent Colleges and Universities 1025 Connecticut Ave., N.W., Suite 700, Washington DC 20036-5405 Tel: (202)785-8866 | www.naicu.edu

### California



### Representative Raul Ruiz Congressional District 25 California

In the most recent federal budget, \$130 billion was provided to support students via federal student aid programs. Below is a summary of grant aid, work study, and federal loans that helped students and parents pay for college in your district and statewide. Federal student aid is a top priority for NAICU.

District

2021-22 Federal Pell Grants	Awards	Amount	Awards	Amount
Pell Grants	11,132	\$39,996,774	831,091 \$3,	484,755,436
2020-21 Campus-Based Program	2.5			
Supplemental Educational Opportunity Grant	3,718	\$1,112,473	281,809 \$	108,453,826
Federal Work Study	97	\$1,000,139	28,176 \$	132,031,352
2021-22 Federal Student Loans	Loans	Volume	Loans	Volume
Subsidized	430	\$1,295,839	320,485 \$1,	255,883,415
L Lu an la ci di na d	41.4	¢1 501 105	007 002 ¢1	
Unsubsidized	414	\$1,531,187	287,093 \$1,	209,540,796
PLUS	414 97	\$1,531,187 \$442,909		209,540,796 926,366,204
			46,319 \$	, ,

Sources:	Data were obtained from the Office of Federal Student Aid, U.S. Department of Education. Data are current as of December 2022.
Note:	For institutions with branch campuses, information may be included with the main campus, central office, or under the name of the individual campus.
Analysis	Office of Research and Policy Analysis, NAICU

© NAICU January 2023

National Association of Independent Colleges and Universities 1025 Connecticut Ave., N.W., Suite 700, Washington DC 20036-5405 Tel: (202)785-8866 | www.naicu.edu



January 2023

California

### Representative Julia Brownley Congressional District 26 California

In the most recent federal budget, \$130 billion was provided to support students via federal student aid programs. Below is a summary of grant aid, work study, and federal loans that helped students and parents pay for college in your district and statewide. Federal student aid is a top priority for NAICU.

District

2021-22 Federal Pell Grants	Awards	Amount	Awards Amount
Pell Grants	10,123	\$42,357,974	831,091 \$3,484,755,436
2020-21 Campus-Based Program	ıs		
Supplemental Educational Opportunity Grant	1,855	\$688,396	281,809 \$108,453,826
Federal Work Study	129	\$971,762	28,176 \$132,031,352
2021-22 Federal Student Loans	Loans	Volume	Loans Volume
Subsidized	3,169	\$13,893,880	320,485 \$1,255,883,415
Unsubsidized	2,642	\$10,823,458	287,093 \$1,209,540,796
PLUS	693	\$12,573,719	46,319 \$926,366,204
Grad PLUS	101	\$1,779,898	58,544 \$1,796,890,925
Grad Unsubsidized	752	\$13,151,122	128,584 \$2,494,660,406

Analysis Office of Research and Policy Analysis, NAICU

© NAICU January 2023

National Association of Independent Colleges and Universities 1025 Connecticut Ave., N.W., Suite 700, Washington DC 20036-5405 Tel: (202)785-8866 | www.naicu.edu

### California



Sources:	Data were obtained from the Office of Federal Student Aid, U.S. Department of Education. Data are current as of December 2022.
Note:	For institutions with branch campuses, information may be included with the ma campus, central office, or under the name of the individual campus.
A 1 ·	

### Representative Mike Garcia Congressional District 27 California

In the most recent federal budget, \$130 billion was provided to support students via federal student aid programs. Below is a summary of grant aid, work study, and federal loans that helped students and parents pay for college in your district and statewide. Federal student aid is a top priority for NAICU.

District

nt
36
26
52
ne
5
96
)4
25
)6
52 m 1:: 2::

Sources: Data were obtained from the Office of Federal Student Aid, U.S. Department of Education. Data are current as of December 2022.
Note: For institutions with branch campuses, information may be included with the main campus, central office, or under the name of the individual campus.
Analysis Office of Research and Policy Analysis, NAICU

© NAICU January 2023

National Association of Independent Colleges and Universities 1025 Connecticut Ave., N.W., Suite 700, Washington DC 20036-5405 Tel: (202)785-8866 | www.naicu.edu

### California

NAICU

### Representative Judy Chu Congressional District 28 California

In the most recent federal budget, \$130 billion was provided to support students via federal student aid programs. Below is a summary of grant aid, work study, and federal loans that helped students and parents pay for college in your district and statewide. Federal student aid is a top priority for NAICU.

District

2021-22 Federal Pell Grants	Awards	Amount	Awards Amount	t
Pell Grants	24,269	\$88,480,915	831,091 \$3,484,755,436	)
2020-21 Campus-Based Program	ıs			
Supplemental Educational Opportunity Grant	10,786	\$3,885,257	281,809 \$108,453,826	)
Federal Work Study	857	\$4,816,803	28,176 \$132,031,352	
2021-22 Federal Student Loans	Loans	Volume	Loans Volume	e
Subsidized	4,068	\$16,724,608	320,485 \$1,255,883,415	, 1
Unsubsidized	3,610	\$16,191,551	287,093 \$1,209,540,796	)
PLUS	589	\$12,195,622	46,319 \$926,366,204	-
Grad PLUS	1,466	\$45,798,321	58,544 \$1,796,890,925	, 1
Grad Unsubsidized	3,237	\$60,753,833	128,584 \$2,494,660,406	)

Sources: Data were obtained from the Office of Federal Student Aid, U.S. Department of Education. Data are current as of December 2022.
Note: For institutions with branch campuses, information may be included with the main campus, central office, or under the name of the individual campus.

Analysis Office of Research and Policy Analysis, NAICU

© NAICU January 2023

National Association of Independent Colleges and Universities 1025 Connecticut Ave., N.W., Suite 700, Washington DC 20036-5405 Tel: (202)785-8866 | www.naicu.edu

### California

January 2023



e tranco January 2023

### Representative Tony Cárdenas Congressional District 29 California

In the most recent federal budget, \$130 billion was provided to support students via federal student aid programs. Below is a summary of grant aid, work study, and federal loans that helped students and parents pay for college in your district and statewide. Federal student aid is a top priority for NAICU.

District

2021-22 Federal Pell Grants	Awards	Amount	Awards Am	ount
Pell Grants	14,545	\$60,425,077	831,091 \$3,484,755	5,436
2020-21 Campus-Based Program	es			
Supplemental Educational Opportunity Grant	8,268	\$2,604,761	281,809 \$108,453	3,826
Federal Work Study	94	\$1,273,977	28,176 \$132,031	1,352
2021-22 Federal Student Loans	Loans	Volume	Loans Vo	olume
Subsidized	11,722	\$51,431,776	320,485 \$1,255,883	3,415
Unsubsidized	11,863	\$63,662,652	287,093 \$1,209,540	),796
PLUS	1,191	\$26,667,292	46,319 \$926,366	5,204
Grad PLUS	528	\$12,989,833	58,544 \$1,796,890	),925
Grad Unsubsidized	2,310	\$36,761,353	128,584 \$2,494,660	),406

Sources: Data were obtained from the Office of Federal Student Aid, U.S. Department of Education. Data are current as of December 2022.

Note: For institutions with branch campuses, information may be included with the main campus, central office, or under the name of the individual campus.

Analysis Office of Research and Policy Analysis, NAICU

© NAICU January 2023

National Association of Independent Colleges and Universities 1025 Connecticut Ave., N.W., Suite 700, Washington DC 20036-5405 Tel: (202)785-8866 | www.naicu.edu





### Representative Adam B. Schiff Congressional District 30 California

In the most recent federal budget, \$130 billion was provided to support students via federal student aid programs. Below is a summary of grant aid, work study, and federal loans that helped students and parents pay for college in your district and statewide. Federal student aid is a top priority for NAICU.

District

			Awards Amount
2021-22 Federal Pell Grants	Awards	Amount	Awards Amount
Pell Grants	17,335	\$79,956,313	831,091 \$3,484,755,436
2020-21 Campus-Based Program	IS		
Supplemental Educational Opportunity Grant	7,278	\$2,492,160	281,809 \$108,453,826
Federal Work Study	277	\$1,785,903	28,176 \$132,031,352
2021-22 Federal Student Loans	Loans	Volume	Loans Volume
Subsidized	8,767	\$39,093,930	320,485 \$1,255,883,415
Unsubsidized	8,612	\$45,795,728	287,093 \$1,209,540,796
PLUS	1,204	\$25,568,187	46,319 \$926,366,204
Grad PLUS	244	\$9,809,603	58,544 \$1,796,890,925
Grad Unsubsidized	429	\$8,486,501	128,584 \$2,494,660,406

Sources: Data were obtained from the Office of Federal Student Aid, U.S. Department of Education. Data are current as of December 2022.
Note: For institutions with branch campuses, information may be included with the main campus, central office, or under the name of the individual campus.
Analysis Office of Research and Policy Analysis, NAICU

© NAICU January 2023

National Association of Independent Colleges and Universities 1025 Connecticut Ave., N.W., Suite 700, Washington DC 20036-5405 Tel: (202)785-8866 | www.naicu.edu

### California



### Representative Grace F. Napolitano Congressional District 31 California

In the most recent federal budget, \$130 billion was provided to support students via federal student aid programs. Below is a summary of grant aid, work study, and federal loans that helped students and parents pay for college in your district and statewide. Federal student aid is a top priority for NAICU.

District

				Amount
2021-22 Federal Pell Grants	Awards	Amount	Awards	Amount
Pell Grants	11,011	\$44,137,468	831,091 \$3	,484,755,436
2020-21 Campus-Based Program	IS			
Supplemental Educational Opportunity Grant	5,629	\$2,056,746	281,809	\$108,453,826
Federal Work Study	494	\$3,309,848	28,176	\$132,031,352
2021-22 Federal Student Loans	Loans	Volume	Loans	Volume
Subsidized	7,735	\$28,627,974	320,485 \$1	,255,883,415
Unsubsidized	7,257	\$30,354,030	287,093 \$1	,209,540,796
PLUS	1,072	\$18,430,645	46,319	\$926,366,204
Grad PLUS	2,333	\$43,348,819	58,544 \$1	,796,890,925
Grad Unsubsidized	4,874	\$83,936,735	128,584 \$2	,494,660,406

Sources: Data were obtained from the Office of Federal Student Aid, U.S. Department of Education. Data are current as of December 2022.
Note: For institutions with branch campuses, information may be included with the main campus, central office, or under the name of the individual campus.

Analysis Office of Research and Policy Analysis, NAICU

© NAICU January 2023

National Association of Independent Colleges and Universities 1025 Connecticut Ave., N.W., Suite 700, Washington DC 20036-5405 Tel: (202)785-8866 | www.naicu.edu

### California



### Representative Brad Sherman Congressional District 32 California

In the most recent federal budget, \$130 billion was provided to support students via federal student aid programs. Below is a summary of grant aid, work study, and federal loans that helped students and parents pay for college in your district and statewide. Federal student aid is a top priority for NAICU.

District

2021-22 Federal Pell Grants	Awards	Amount	Awards Amoun	
Pell Grants	27,962	\$129,521,339	831,091 \$3,484,755,43	66
2020-21 Campus-Based Program	25			
Supplemental Educational Opportunity Grant	8,686	\$3,302,837	281,809 \$108,453,82	26
Federal Work Study	876	\$4,373,908	28,176 \$132,031,35	52
2021-22 Federal Student Loans	Loans	Volume	Loans Volum	ne
2021-22 Federal Student Loans Subsidized	<b>Loans</b> 10,791	<b>Volume</b> \$45,302,516	Loans Volum 320,485 \$1,255,883,41	-
				5
Subsidized	10,791	\$45,302,516	320,485 \$1,255,883,41	5
Subsidized Unsubsidized	10,791 9,616	\$45,302,516 \$41,361,378	320,485 \$1,255,883,41 287,093 \$1,209,540,79	.5 96 94

Sources: Data were obtained from the Office of Federal Student Aid, U.S. Department of Education. Data are current as of December 2022.
Note: For institutions with branch campuses, information may be included with the main campus, central office, or under the name of the individual campus.

Analysis Office of Research and Policy Analysis, NAICU

© NAICU January 2023

National Association of Independent Colleges and Universities 1025 Connecticut Ave., N.W., Suite 700, Washington DC 20036-5405 Tel: (202)785-8866 | www.naicu.edu

### California



### Representative Pete Aguilar Congressional District 33 California

In the most recent federal budget, \$130 billion was provided to support students via federal student aid programs. Below is a summary of grant aid, work study, and federal loans that helped students and parents pay for college in your district and statewide. Federal student aid is a top priority for NAICU.

District

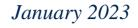
2021-22 Federal Pell Grants	Awards	Amount	Awards Amount
Pell Grants	17,910	\$79,077,053	831,091 \$3,484,755,436
2020-21 Campus-Based Program	25		
Supplemental Educational Opportunity Grant	5,758	\$2,024,422	281,809 \$108,453,826
Federal Work Study	441	\$3,107,464	28,176 \$132,031,352
2021-22 Federal Student Loans	Loans	Volume	Loans Volume
Subsidized	6,787	\$27,249,833	320,485 \$1,255,883,415
Unsubsidized	5,829	\$24,755,548	287,093 \$1,209,540,796
PLUS	516	\$7,825,647	46,319 \$926,366,204
Grad PLUS	496	\$13,238,517	58,544 \$1,796,890,925
Grad Unsubsidized	2,340	\$43,588,930	128,584 \$2,494,660,406

Sources: Data were obtained from the Office of Federal Student Aid, U.S. Department of Education. Data are current as of December 2022.
Note: For institutions with branch campuses, information may be included with the main campus, central office, or under the name of the individual campus.

Analysis Office of Research and Policy Analysis, NAICU

© NAICU January 2023

National Association of Independent Colleges and Universities 1025 Connecticut Ave., N.W., Suite 700, Washington DC 20036-5405 Tel: (202)785-8866 | www.naicu.edu



California

NAICU

### Representative Jimmy Gomez Congressional District 34 California

In the most recent federal budget, \$130 billion was provided to support students via federal student aid programs. Below is a summary of grant aid, work study, and federal loans that helped students and parents pay for college in your district and statewide. Federal student aid is a top priority for NAICU.

District

Awards	Amount	Awards	Amount				
23,778	\$113,116,078		84,755,436				
2020-21 Campus-Based Programs							
7,358	\$2,480,161	281,809 \$1	08,453,826				
1,225	\$3,822,598	28,176 \$1	32,031,352				
Loans	Volume	Loans	Volume				
11,753	\$46,047,581	320,485 \$1,2	255,883,415				
10,424	\$49,006,162	287,093 \$1,2	209,540,796				
739	\$10,691,034	46,319 \$9	26,366,204				
3,354	\$119,312,672	58,544 \$1,7	96,890,925				
6,008	\$129,374,498	128,584 \$2,4	94,660,406				
	s 7,358 1,225 <b>Loans</b> 11,753 10,424 739 3,354	23,778 \$113,116,078 <i>s</i> 7,358 \$2,480,161 1,225 \$3,822,598 <i>Loans Volume</i> 11,753 \$46,047,581 10,424 \$49,006,162 739 \$10,691,034 3,354 \$119,312,672	23,778       \$113,116,078       831,091 \$3,4         s       7,358       \$2,480,161       281,809       \$1         1,225       \$3,822,598       28,176       \$1         Loans       Volume       Loans       1         11,753       \$46,047,581       320,485       \$1,2         10,424       \$49,006,162       287,093       \$1,2         739       \$10,691,034       46,319       \$9         3,354       \$119,312,672       58,544       \$1,7				

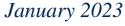
Data were obtained from the Office of Federal Student Aid, U.S. Department of Sources: Education. Data are current as of December 2022. Note: For institutions with branch campuses, information may be included with the main

campus, central office, or under the name of the individual campus.

Analysis Office of Research and Policy Analysis, NAICU

© NAICU January 2023

National Association of Independent Colleges and Universities 1025 Connecticut Ave., N.W., Suite 700, Washington DC 20036-5405 Tel: (202)785-8866 | www.naicu.edu



California

January 2023

NAICU

### Representative Norma J. Torres Congressional District 35 California

In the most recent federal budget, \$130 billion was provided to support students via federal student aid programs. Below is a summary of grant aid, work study, and federal loans that helped students and parents pay for college in your district and statewide. Federal student aid is a top priority for NAICU.

District

2021-22 Federal Pell Grants	Awards	Amount	Awards Amount
Pell Grants	16,763	\$78,425,500	831,091 \$3,484,755,436
2020-21 Campus-Based Program	25		
Supplemental Educational Opportunity Grant	5,163	\$1,337,161	281,809 \$108,453,826
Federal Work Study	271	\$1,550,593	28,176 \$132,031,352
2021-22 Federal Student Loans	Loans	Volume	Loans Volume
Subsidized	8,690	\$33,925,091	320,485 \$1,255,883,415
Unsubsidized	7,786	\$33,566,235	287,093 \$1,209,540,796
PLUS	641	\$7,782,555	46,319 \$926,366,204
Grad PLUS	2,231	\$91,053,823	58,544 \$1,796,890,925
Grad Unsubsidized	3,195	\$108,686,780	128,584 \$2,494,660,406

Data were obtained from the Office of Federal Student Aid, U.S. Department of Sources: Education. Data are current as of December 2022.

Note: For institutions with branch campuses, information may be included with the main campus, central office, or under the name of the individual campus.

Analysis Office of Research and Policy Analysis, NAICU

© NAICU January 2023

National Association of Independent Colleges and Universities 1025 Connecticut Ave., N.W., Suite 700, Washington DC 20036-5405 Tel: (202)785-8866 | www.naicu.edu

California



### Representative Ted Lieu Congressional District 36 California

In the most recent federal budget, \$130 billion was provided to support students via federal student aid programs. Below is a summary of grant aid, work study, and federal loans that helped students and parents pay for college in your district and statewide. Federal student aid is a top priority for NAICU.

District

2021-22 Federal Pell Grants	Awards	Amount	Awards Amount
Pell Grants	17,823	\$84,788,543	831,091 \$3,484,755,436
2020-21 Campus-Based Program	S.		
Supplemental Educational Opportunity Grant	10,235	\$3,561,353	281,809 \$108,453,826
Federal Work Study	2,186	\$6,054,587	28,176 \$132,031,352
2021-22 Federal Student Loans	Loans	Volume	Loans Volume
Subsidized	8,189	\$35,091,214	320,485 \$1,255,883,415
Unsubsidized	7,792	\$28,619,893	287,093 \$1,209,540,796
PLUS	2,859	\$74,251,041	46,319 \$926,366,204
Grad PLUS	3,276	\$105,918,452	58,544 \$1,796,890,925
Grad Unsubsidized	5,189	\$105,020,704	128,584 \$2,494,660,406

Sources: Data were obtained from the Office of Federal Student Aid, U.S. Department of Education. Data are current as of December 2022.
Note: For institutions with branch campuses, information may be included with the main campus, central office, or under the name of the individual campus.

Analysis Office of Research and Policy Analysis, NAICU

© NAICU January 2023

National Association of Independent Colleges and Universities 1025 Connecticut Ave., N.W., Suite 700, Washington DC 20036-5405 Tel: (202)785-8866 | www.naicu.edu

# California



## Representative Sydney Kamlager-Dove Congressional District 37 California

January 2023

California

NAICU

In the most recent federal budget, \$130 billion was provided to support students via federal student aid programs. Below is a summary of grant aid, work study, and federal loans that helped students and parents pay for college in your district and statewide. Federal student aid is a top priority for NAICU.

District

2021-22 Federal Pell Grants	Awards	Amount	Awards	Amount
Pell Grants	11,042	\$46,433,336	831,091 \$3,48	34,755,436
2020-21 Campus-Based Program	S			
Supplemental Educational Opportunity Grant	8,189	\$3,946,172	281,809 \$10	)8,453,826
Federal Work Study	1,553	\$10,964,254	28,176 \$13	32,031,352
2021-22 Federal Student Loans	Loans	Volume	Loans	Volume
Subsidized	5,952	\$25,020,187	320,485 \$1,25	55,883,415
Unsubsidized	5,389	\$16,193,195	287,093 \$1,20	9,540,796
PLUS	2,037	\$65,420,564	46,319 \$92	26,366,204
Grad PLUS	7,512	\$278,828,143	58,544 \$1,79	96,890,925
Grad Unsubsidized	10,913	\$261,310,506	128,584 \$2,49	94,660,406

Sources: Data were obtained from the Office of Federal Student Aid, U.S. Department of Education. Data are current as of December 2022.
Note: For institutions with branch campuses, information may be included with the main campus, central office, or under the name of the individual campus.
Analysis Office of Research and Policy Analysis, NAICU

© NAICU January 2023

National Association of Independent Colleges and Universities 1025 Connecticut Ave., N.W., Suite 700, Washington DC 20036-5405 Tel: (202)785-8866 | www.naicu.edu

## Representative Linda T. Sánchez Congressional District 38 California

In the most recent federal budget, \$130 billion was provided to support students via federal student aid programs. Below is a summary of grant aid, work study, and federal loans that helped students and parents pay for college in your district and statewide. Federal student aid is a top priority for NAICU.

District

2021-22 Federal Pell Grants	Awards	Amount	Awards Amount
Pell Grants	16,632	\$59,236,635	831,091 \$3,484,755,436
2020-21 Campus-Based Program	ıs		
Supplemental Educational Opportunity Grant	5,571	\$2,314,454	281,809 \$108,453,826
Federal Work Study	449	\$2,676,712	28,176 \$132,031,352
2021-22 Federal Student Loans	Loans	Volume	Loans Volume
Subsidized	2,601	\$10,650,450	320,485 \$1,255,883,415
Unsubsidized	2,659	\$9,733,968	287,093 \$1,209,540,796
PLUS	473	\$9,603,907	46,319 \$926,366,204
Grad PLUS	586	\$14,417,740	58,544 \$1,796,890,925
Grad Unsubsidized	1,480	\$42,477,316	128,584 \$2,494,660,406

Sources: Data were obtained from the Office of Federal Student Aid, U.S. Department of Education. Data are current as of December 2022.
Note: For institutions with branch campuses, information may be included with the main campus, central office, or under the name of the individual campus.

Analysis Office of Research and Policy Analysis, NAICU

© NAICU January 2023

National Association of Independent Colleges and Universities 1025 Connecticut Ave., N.W., Suite 700, Washington DC 20036-5405 Tel: (202)785-8866 | www.naicu.edu

#### California

NAICU

## Representative Mark Takano Congressional District 39 California

In the most recent federal budget, \$130 billion was provided to support students via federal student aid programs. Below is a summary of grant aid, work study, and federal loans that helped students and parents pay for college in your district and statewide. Federal student aid is a top priority for NAICU.

District

<b>2021-22 Federal Pell Grants</b> Pell Grants	<b>Awards</b> 27,317	<b>Amount</b> \$119,289,148	<b>Awards Amo</b> 831,091 \$3,484,755,4	
2020-21 Campus-Based Program	S			
Supplemental Educational Opportunity Grant	8,974	\$3,659,833	281,809 \$108,453,5	826
Federal Work Study	1,020	\$4,448,126	28,176 \$132,031,3	352
2021-22 Federal Student Loans	Loans	Volume	Loans Volu	ume
Subsidized	13,738	\$57,195,330	320,485 \$1,255,883,4	415
Unsubsidized	12,243	\$43,666,455	287,093 \$1,209,540,7	796
PLUS	2,290	\$43,058,937	46,319 \$926,366,2	204
Grad PLUS	1,276	\$26,677,703	58,544 \$1,796,890,9	925
Grad Unsubsidized	3,699	\$62,284,039	128,584 \$2,494,660,4	406

Sources: Data were obtained from the Office of Federal Student Aid, U.S. Department of Education. Data are current as of December 2022.
Note: For institutions with branch campuses, information may be included with the main campus, central office, or under the name of the individual campus.

Analysis Office of Research and Policy Analysis, NAICU

© NAICU January 2023

National Association of Independent Colleges and Universities 1025 Connecticut Ave., N.W., Suite 700, Washington DC 20036-5405 Tel: (202)785-8866 | www.naicu.edu

## California

## Representative Young Kim Congressional District 40 California

In the most recent federal budget, \$130 billion was provided to support students via federal student aid programs. Below is a summary of grant aid, work study, and federal loans that helped students and parents pay for college in your district and statewide. Federal student aid is a top priority for NAICU.

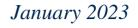
District

		Strict	Cum	/1 111u
2021-22 Federal Pell Grants	Awards	Amount	Awards	Amount
Pell Grants	4,740	\$17,192,814	831,091 \$3,	484,755,436
2020-21 Campus-Based Program	25			
Supplemental Educational Opportunity Grant	1,598	\$437,419	281,809 \$	108,453,826
Federal Work Study	32	\$391,861	28,176 \$	132,031,352
2021-22 Federal Student Loans	Loans	Volume	Loans	Volume
Subsidized	330	\$1,012,527	320,485 \$1,	255,883,415
Unsubsidized	287	\$1,075,353	287,093 \$1,	209,540,796
PLUS	27	\$455,343	46,319 \$	926,366,204
Grad PLUS			58,544 \$1,	796,890,925
Grad Unsubsidized	4	\$64,052	128,584 \$2,	494,660,406

Sources: Data were obtained from the Office of Federal Student Aid, U.S. Department of Education. Data are current as of December 2022.
Note: For institutions with branch campuses, information may be included with the main campus, central office, or under the name of the individual campus.
Analysis Office of Research and Policy Analysis, NAICU

© NAICU January 2023

National Association of Independent Colleges and Universities 1025 Connecticut Ave., N.W., Suite 700, Washington DC 20036-5405 Tel: (202)785-8866 | www.naicu.edu



California

NAICU

## Representative Ken Calvert Congressional District 41 California

In the most recent federal budget, \$130 billion was provided to support students via federal student aid programs. Below is a summary of grant aid, work study, and federal loans that helped students and parents pay for college in your district and statewide. Federal student aid is a top priority for NAICU.

District

2021-22 Federal Pell Grants	Awards	Amount	Awards	Amount
Pell Grants	7,062	\$26,186,466	831,091 \$3	,484,755,436
2020-21 Campus-Based Program	ıs			
Supplemental Educational Opportunity Grant	1,438	\$652,288	281,809	\$108,453,826
Federal Work Study	56	\$620,000	28,176	\$132,031,352
2021-22 Federal Student Loans	Loans	Volume	Loans	Volume
Subsidized	1,335	\$3,796,659	320,485 \$1	,255,883,415
Unsubsidized	1,195	\$4,003,994	287,093 \$1	,209,540,796
PLUS	74	\$527,830	46,319 \$	\$926,366,204
Grad PLUS			58,544 \$1	,796,890,925
Grad Unsubsidized			170 501 \$7	,494,660,406

Sources: Data were obtained from the Office of Federal Student Aid, U.S. Department of Education. Data are current as of December 2022.
Note: For institutions with branch campuses, information may be included with the main campus, central office, or under the name of the individual campus.
Analysis Office of Research and Policy Analysis, NAICU

© NAICU January 2023

National Association of Independent Colleges and Universities 1025 Connecticut Ave., N.W., Suite 700, Washington DC 20036-5405 Tel: (202)785-8866 | www.naicu.edu

#### California

# NAICU

## Representative Robert Garcia Congressional District 42 California

In the most recent federal budget, \$130 billion was provided to support students via federal student aid programs. Below is a summary of grant aid, work study, and federal loans that helped students and parents pay for college in your district and statewide. Federal student aid is a top priority for NAICU.

District

<b>2021-22 Federal Pell Grants</b> Pell Grants	<b>Awards</b> 43,305	<b>Amount</b> \$178,491,044	AwardsAmount831,091 \$3,484,755,436
2020-21 Campus-Based Program	S		
Supplemental Educational Opportunity Grant	13,996	\$2,919,441	281,809 \$108,453,826
Federal Work Study	641	\$3,003,327	28,176 \$132,031,352
2021-22 Federal Student Loans	Loans	Volume	Loans Volume
Subsidized	17,790	\$60,289,832	320,485 \$1,255,883,415
Unsubsidized	15,617	\$65,750,474	287,093 \$1,209,540,796
PLUS	1,039	\$9,861,235	46,319 \$926,366,204
Grad PLUS	181	\$3,244,723	58,544 \$1,796,890,925
Grad Unsubsidized	1,988	\$30,942,176	128,584 \$2,494,660,406

Sources: Data were obtained from the Office of Federal Student Aid, U.S. Department of Education. Data are current as of December 2022.
Note: For institutions with branch campuses, information may be included with the main campus, central office, or under the name of the individual campus.

Analysis Office of Research and Policy Analysis, NAICU

© NAICU January 2023

National Association of Independent Colleges and Universities 1025 Connecticut Ave., N.W., Suite 700, Washington DC 20036-5405 Tel: (202)785-8866 | www.naicu.edu

#### California

NAICU

## Representative Maxine Waters Congressional District 43 California

In the most recent federal budget, \$130 billion was provided to support students via federal student aid programs. Below is a summary of grant aid, work study, and federal loans that helped students and parents pay for college in your district and statewide. Federal student aid is a top priority for NAICU.

District

2021-22 Federal Pell Grants	Awards	Amount	Awards Amount
Pell Grants	16,079	\$59,059,132	831,091 \$3,484,755,436
2020-21 Campus-Based Program	es		
Supplemental Educational Opportunity Grant	5,953	\$1,832,577	281,809 \$108,453,826
Federal Work Study	212	\$1,660,189	28,176 \$132,031,352
2021-22 Federal Student Loans	Loans	Volume	Loans Volume
Subsidized	5,193	\$15,306,249	320,485 \$1,255,883,415
Unsubsidized	4,902	\$21,851,815	287,093 \$1,209,540,796
PLUS	368	\$4,633,562	46,319 \$926,366,204
Grad PLUS	528	\$14,040,538	58,544 \$1,796,890,925
Grad Unsubsidized	719	\$15,303,231	128,584 \$2,494,660,406

Sources: Data were obtained from the Office of Federal Student Aid, U.S. Department of Education. Data are current as of December 2022.
Note: For institutions with branch campuses, information may be included with the main campus, central office, or under the name of the individual campus.

Analysis Office of Research and Policy Analysis, NAICU

© NAICU January 2023

National Association of Independent Colleges and Universities 1025 Connecticut Ave., N.W., Suite 700, Washington DC 20036-5405 Tel: (202)785-8866 | www.naicu.edu

#### California



## Representative Nanette Diaz Barragán Congressional District 44 California

In the most recent federal budget, \$130 billion was provided to support students via federal student aid programs. Below is a summary of grant aid, work study, and federal loans that helped students and parents pay for college in your district and statewide. Federal student aid is a top priority for NAICU.

District

2021-22 Federal Pell Grants	Awards	Amount	Awards	Amount
Pell Grants	12,659	\$55,967,956	831,091 \$3,4	184,755,436
2020-21 Campus-Based Program	ıs			
Supplemental Educational Opportunity Grant	2,132	\$1,211,297	281,809 \$1	08,453,826
Federal Work Study	192	\$1,212,342	28,176 \$1	32,031,352
2021-22 Federal Student Loans	Loans	Volume	Loans	Volume
Subsidized	3,528	\$14,122,873	320,485 \$1,2	255,883,415
Unsubsidized	2,649	\$12,214,281	287,093 \$1,2	209,540,796
PLUS	161	\$1,537,843	46,319 \$9	926,366,204
Grad PLUS	60	\$1,110,246	58,544 \$1,7	796,890,925
Grad Unsubsidized	665	\$9,623,296	128,584 \$2,4	194,660,406

Sources: Data were obtained from the Office of Federal Student Aid, U.S. Department of Education. Data are current as of December 2022.
Note: For institutions with branch campuses, information may be included with the main campus, central office, or under the name of the individual campus.
Analysis Office of Research and Policy Analysis, NAICU

© NAICU January 2023

National Association of Independent Colleges and Universities 1025 Connecticut Ave., N.W., Suite 700, Washington DC 20036-5405 Tel: (202)785-8866 | www.naicu.edu

#### California



## Representative Michelle Steel Congressional District 45 California

In the most recent federal budget, \$130 billion was provided to support students via federal student aid programs. Below is a summary of grant aid, work study, and federal loans that helped students and parents pay for college in your district and statewide. Federal student aid is a top priority for NAICU.

District

2021-22 Federal Pell Grants	Awards	Amount	Awards Amount
Pell Grants	41,573	\$170,624,330	831,091 \$3,484,755,436
2020-21 Campus-Based Program	S		
Supplemental Educational Opportunity Grant	8,506	\$3,529,585	281,809 \$108,453,826
Federal Work Study	817	\$3,669,415	28,176 \$132,031,352
2021-22 Federal Student Loans	Loans	Volume	Loans Volume
Subsidized	9,470	\$36,625,855	320,485 \$1,255,883,415
Unsubsidized	8,239	\$35,199,647	287,093 \$1,209,540,796
DI LIG	1.00	¢< 202 400	46 210 \$026 266 204
PLUS	466	\$6,303,409	46,319 \$926,366,204
PLUS Grad PLUS	466 644	\$6,303,409 \$15,795,759	40,519 \$920,500,204 58,544 \$1,796,890,925

Sources: Data were obtained from the Office of Federal Student Aid, U.S. Department of Education. Data are current as of December 2022.
Note: For institutions with branch campuses, information may be included with the main campus, central office, or under the name of the individual campus.

Analysis Office of Research and Policy Analysis, NAICU

© NAICU January 2023

National Association of Independent Colleges and Universities 1025 Connecticut Ave., N.W., Suite 700, Washington DC 20036-5405 Tel: (202)785-8866 | www.naicu.edu



January 2023

## California

## Representative J. Luis Correa Congressional District 46 California

In the most recent federal budget, \$130 billion was provided to support students via federal student aid programs. Below is a summary of grant aid, work study, and federal loans that helped students and parents pay for college in your district and statewide. Federal student aid is a top priority for NAICU.

District

2021-22 Federal Pell Grants	Awards	Amount	Awards Amount
Pell Grants	7,674	\$30,747,739	831,091 \$3,484,755,436
2020-21 Campus-Based Program	us		
Supplemental Educational Opportunity Grant	3,381	\$1,583,652	281,809 \$108,453,826
Federal Work Study	599	\$2,679,165	28,176 \$132,031,352
2021-22 Federal Student Loans	Loans	Volume	Loans Volume
Subsidized	4,238	\$16,655,890	320,485 \$1,255,883,415
Unsubsidized	4,156	\$16,279,148	287,093 \$1,209,540,796
PLUS	1,285	\$30,967,905	46,319 \$926,366,204
Grad PLUS	1,080	\$41,092,149	58,544 \$1,796,890,925
Grad Unsubsidized	1,457	\$30,495,297	128,584 \$2,494,660,406

Sources: Data were obtained from the Office of Federal Student Aid, U.S. Department of Education. Data are current as of December 2022.
Note: For institutions with branch campuses, information may be included with the main campus, central office, or under the name of the individual campus.

Analysis Office of Research and Policy Analysis, NAICU

© NAICU January 2023

National Association of Independent Colleges and Universities 1025 Connecticut Ave., N.W., Suite 700, Washington DC 20036-5405 Tel: (202)785-8866 | www.naicu.edu

#### California



## Representative Katie Porter Congressional District 47 California

In the most recent federal budget, \$130 billion was provided to support students via federal student aid programs. Below is a summary of grant aid, work study, and federal loans that helped students and parents pay for college in your district and statewide. Federal student aid is a top priority for NAICU.

District

<b>2021-22 Federal Pell Grants</b> Pell Grants	<b>Awards</b> 27,688	<b>Amount</b> \$124,773,901	AwardsAmount831,091\$3,484,755,436
2020-21 Campus-Based Program	S		
Supplemental Educational Opportunity Grant	13,324	\$3,891,105	281,809 \$108,453,826
Federal Work Study	559	\$3,906,977	28,176 \$132,031,352
2021-22 Federal Student Loans	Loans	Volume	Loans Volume
Subsidized	13,365	\$54,516,666	320,485 \$1,255,883,415
Unsubsidized	11,852	\$49,227,862	287,093 \$1,209,540,796
PLUS	2,584	\$53,921,769	46,319 \$926,366,204
Grad PLUS	1,825	\$40,334,677	58,544 \$1,796,890,925
Grad Unsubsidized	6,640	\$119,454,784	128,584 \$2,494,660,406

Sources: Data were obtained from the Office of Federal Student Aid, U.S. Department of Education. Data are current as of December 2022.
Note: For institutions with branch campuses, information may be included with the main campus, central office, or under the name of the individual campus.
Analysis Office of Research and Policy Analysis, NAICU

© NAICU January 2023

National Association of Independent Colleges and Universities 1025 Connecticut Ave., N.W., Suite 700, Washington DC 20036-5405 Tel: (202)785-8866 | www.naicu.edu

#### California



## Representative Darrell E. Issa Congressional District 48 California

In the most recent federal budget, \$130 billion was provided to support students via federal student aid programs. Below is a summary of grant aid, work study, and federal loans that helped students and parents pay for college in your district and statewide. Federal student aid is a top priority for NAICU.

District

2021-22 Federal Pell Grants	Awards	Amount	Awards Amount
Pell Grants	3,092	\$12,516,481	831,091 \$3,484,755,436
2020-21 Campus-Based Program	ıs		
Supplemental Educational Opportunity Grant	1,033	\$398,328	281,809 \$108,453,826
Federal Work Study	12	\$294,529	28,176 \$132,031,352
2021-22 Federal Student Loans	Loans	Volume	Loans Volume
Subsidized	1,093	\$3,654,242	320,485 \$1,255,883,415
Unsubsidized	1,083	\$4,110,831	287,093 \$1,209,540,796
PLUS	132	\$1,713,564	46,319 \$926,366,204
Grad PLUS	1	\$26,456	58,544 \$1,796,890,925
Grad Unsubsidized	23	\$313,330	128,584 \$2,494,660,406

Sources: Data were obtained from the Office of Federal Student Aid, U.S. Department of Education. Data are current as of December 2022.
Note: For institutions with branch campuses, information may be included with the main campus, central office, or under the name of the individual campus.
Analysis Office of Research and Policy Analysis, NAICU

© NAICU January 2023

National Association of Independent Colleges and Universities 1025 Connecticut Ave., N.W., Suite 700, Washington DC 20036-5405 Tel: (202)785-8866 | www.naicu.edu

#### California



## Representative Mike Levin Congressional District 49 California

In the most recent federal budget, \$130 billion was provided to support students via federal student aid programs. Below is a summary of grant aid, work study, and federal loans that helped students and parents pay for college in your district and statewide. Federal student aid is a top priority for NAICU.

District

	~ -~			
2021-22 Federal Pell Grants	Awards	Amount	Awards	Amount
Pell Grants	3,416	\$11,606,435	831,091 \$3,4	84,755,436
2020-21 Campus-Based Program	ıs			
Supplemental Educational Opportunity Grant	2,316	\$363,903	281,809 \$1	08,453,826
Federal Work Study	99	\$582,371	28,176 \$1	32,031,352
2021-22 Federal Student Loans	Loans	Volume	Loans	Volume
Subsidized	281	\$924,053	320,485 \$1,2	55,883,415
Unsubsidized	250	\$1,128,252	287,093 \$1,2	09,540,796
PLUS	2	\$40,000	46,319 \$9	26,366,204
Grad PLUS			58,544 \$1,7	96,890,925
Grad Unsubsidized			128,584 \$2,4	94,660,406

Sources: Data were obtained from the Office of Federal Student Aid, U.S. Department of Education. Data are current as of December 2022.
Note: For institutions with branch campuses, information may be included with the main campus, central office, or under the name of the individual campus.
Analysis Office of Research and Policy Analysis, NAICU

© NAICU January 2023

National Association of Independent Colleges and Universities 1025 Connecticut Ave., N.W., Suite 700, Washington DC 20036-5405 Tel: (202)785-8866 | www.naicu.edu

#### California

NAICU

## Representative Scott H. Peters Congressional District 50 California

In the most recent federal budget, \$130 billion was provided to support students via federal student aid programs. Below is a summary of grant aid, work study, and federal loans that helped students and parents pay for college in your district and statewide. Federal student aid is a top priority for NAICU.

District

2021-22 Federal Pell Grants	Awards	Amount	Awards	Amount	
Pell Grants	29,886	\$136,728,150	831,091 \$3,484	,755,436	
2020-21 Campus-Based Programs					
Supplemental Educational Opportunity Grant	7,744	\$4,069,082	281,809 \$108	8,453,826	
Federal Work Study	1,464	\$4,645,291	28,176 \$132	2,031,352	
2021-22 Federal Student Loans	Loans	Volume	Loans	Volume	
Subsidized	16,052	\$68,152,148	320,485 \$1,255	5,883,415	
Unsubsidized	13,678	\$56,339,697	287,093 \$1,209	9,540,796	
PLUS	2,058	\$45,853,823	46,319 \$926	5,366,204	
Grad PLUS	5,318	\$172,705,501	58,544 \$1,796	5,890,925	
Grad Unsubsidized	13,297	\$239,344,934	128,584 \$2,494	,660,406	

Sources: Data were obtained from the Office of Federal Student Aid, U.S. Department of Education. Data are current as of December 2022.
Note: For institutions with branch campuses, information may be included with the main campus, central office, or under the name of the individual campus.
Analysis Office of Research and Policy Analysis, NAICU

© NAICU January 2023

National Association of Independent Colleges and Universities 1025 Connecticut Ave., N.W., Suite 700, Washington DC 20036-5405 Tel: (202)785-8866 | www.naicu.edu

#### California



## Representative Sara Jacobs Congressional District 51 California

In the most recent federal budget, \$130 billion was provided to support students via federal student aid programs. Below is a summary of grant aid, work study, and federal loans that helped students and parents pay for college in your district and statewide. Federal student aid is a top priority for NAICU.

District

Awarda	Amount	Awonda	Amount		
Awarus	Amount	Awarus	111104110		
39,253	\$164,700,569	831,091 \$3,	484,755,436		
2020-21 Campus-Based Programs					
12,173	\$6,088,135	281,809 \$	108,453,826		
1,225	\$4,832,247	28,176 \$	132,031,352		
Loans	Volume	Loans	Volume		
20,403	\$71,524,140	320,485 \$1,	255,883,415		
19,275	\$85,808,319	287,093 \$1,	209,540,796		
2,755	\$62,329,738	46,319 \$	926,366,204		
5,129	\$101,181,353	58,544 \$1,	796,890,925		
17,468	\$255,178,375	128,584 \$2,	494,660,406		
	25 12,173 1,225 Loans 20,403 19,275 2,755 5,129	39,253       \$164,700,569         39,253       \$164,700,569         12,173       \$6,088,135         1,225       \$4,832,247         Loans       Volume         20,403       \$71,524,140         19,275       \$85,808,319         2,755       \$62,329,738         5,129       \$101,181,353	39,253       \$164,700,569       831,091 \$3,         39,253       \$164,700,569       831,091 \$3,         12,173       \$6,088,135       281,809 \$         1,225       \$4,832,247       28,176 \$         Loans       Volume       Loans         20,403       \$71,524,140       320,485 \$1,         19,275       \$85,808,319       287,093 \$1,         2,755       \$62,329,738       46,319 \$         5,129       \$101,181,353       58,544 \$1,		

Sources: Data were obtained from the Office of Federal Student Aid, U.S. Department of Education. Data are current as of December 2022.
Note: For institutions with branch campuses, information may be included with the main campus, central office, or under the name of the individual campus.
Analysis Office of Research and Policy Analysis, NAICU

© NAICU January 2023

National Association of Independent Colleges and Universities 1025 Connecticut Ave., N.W., Suite 700, Washington DC 20036-5405 Tel: (202)785-8866 | www.naicu.edu

#### California



## Representative Juan Vargas Congressional District 52 California

In the most recent federal budget, \$130 billion was provided to support students via federal student aid programs. Below is a summary of grant aid, work study, and federal loans that helped students and parents pay for college in your district and statewide. Federal student aid is a top priority for NAICU.

District

2021-22 Federal Pell Grants	Awards	Amount	Awards	Amount
Pell Grants	7,471	\$29,401,216	831,091 \$3,4	184,755,436
2020-21 Campus-Based Program	ıs			
Supplemental Educational Opportunity Grant	2,070	\$606,531	281,809 \$1	08,453,826
Federal Work Study	35	\$454,859	28,176 \$1	32,031,352
2021-22 Federal Student Loans	Loans	Volume	Loans	Volume
Subsidized	1,136	\$3,708,520	320,485 \$1,2	255,883,415
Unsubsidized	988	\$4,215,603	287,093 \$1,2	209,540,796
PLUS	119	\$921,197	46,319 \$9	926,366,204
Grad PLUS			58,544 \$1,7	96,890,925
Grad Unsubsidized			128,584 \$2,4	194,660,406

Sources: Data were obtained from the Office of Federal Student Aid, U.S. Department of Education. Data are current as of December 2022.
Note: For institutions with branch campuses, information may be included with the main campus, central office, or under the name of the individual campus.
Analysis Office of Research and Policy Analysis, NAICU

© NAICU January 2023

National Association of Independent Colleges and Universities 1025 Connecticut Ave., N.W., Suite 700, Washington DC 20036-5405 Tel: (202)785-8866 | www.naicu.edu

#### California

